Product Name: Rim4 Rabbit Polyclonal Antibody

Catalog #: APRab17195



Summary

Production Name Rim4 Rabbit Polyclonal Antibody

Description Rabbit Polyclonal Antibody

Host Rabbit

Application WB,IHC-P,IF-P,IF-F,ICC/IF,ELISA

Reactivity Human, Mouse, Rat

Performance

ConjugationUnconjugatedModificationUnmodified

Isotype IgG

Clonality Polyclonal Form Liquid

Store at 4°C short term. Aliquot and store at -20°C long term. Avoid freeze/thaw Storage

cycles.

Buffer Liquid in PBS containing 50% glycerol, 0.5% BSA and 0.02% New type preservative N.

Purification Affinity purification

Immunogen

Gene Name RIMS4

RIMS4; C20orf190; Regulating synaptic membrane exocytosis protein 4; RIM4 gamma; **Alternative Names**

Rab3-interacting molecule 4; RIM 4

Gene ID 140730.0

Q9H426.The antiserum was produced against synthesized peptide derived from human **SwissProt ID**

RIMS4. AA range:33-82

Application

Dilution Ratio WB 1:500-1:2000, IHC-P 1:100-1:300, ELISA 1:20000, IF-P/IF-F/ICC/IF 1:50-200

Molecular Weight 30kDa

Product Name: Rim4 Rabbit Polyclonal Antibody

Catalog #: APRab17195

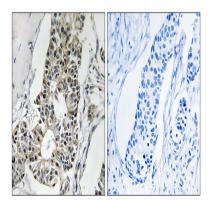


Background


caution:Does not bind Rab-3.,function:Regulates synaptic membrane exocytosis.,PTM:Phosphorylated upon DNA damage, probably by ATM or ATR.,similarity:Contains 1 C2 domain.,subunit:Binds PPFIA3.,caution:Does not bind Rab-3.,function:Regulates synaptic membrane exocytosis.,PTM:Phosphorylated upon DNA damage, probably by ATM or ATR.,similarity:Contains 1 C2 domain.,subunit:Binds PPFIA3.,

Research Area

Image Data



Immunohistochemistry analysis of paraffin-embedded human breast carcinoma tissue, using RIMS4 Antibody. The picture on the right is blocked with the synthesized peptide.

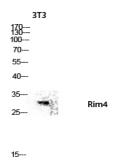


Western Blot analysis of various cells using Rim4 Polyclonal Antibody diluted at 1: 500

Product Name: Rim4 Rabbit Polyclonal Antibody



Catalog #: APRab17195



Western blot analysis of 3T3 lysis using Rim4 antibody. Antibody was diluted at 1:500

Note

For research use only.