Product Name: Cytochrome b5 Rabbit Polyclonal

Antibody

Catalog #: APRab09706



Summary

Production Name Cytochrome b5 Rabbit Polyclonal Antibody

Description Rabbit Polyclonal Antibody

Host Rabbit

Application IF,WB,ELISA

Reactivity Human, Mouse, Rat

Performance

ConjugationUnconjugatedModificationUnmodified

Isotype IgG

Clonality Polyclonal Form Liquid

Store at 4°C short term. Aliquot and store at -20°C long term. Avoid freeze/thaw $\bf Storage$

cycles.

Buffer Liquid in PBS containing 50% glycerol, 0.5% BSA and 0.02% New type preservative N.

Purification Affinity purification

Immunogen

Gene Name CYB5A

Alternative Names CYB5A; CYB5; Cytochrome b5; Microsomal cytochrome b5 type A; MCB5

Gene ID 1528.0

P00167.The antiserum was produced against synthesized peptide derived from human

CYB5. AA range:61-110

Application

SwissProt ID

Dilution Ratio WB 1:500 - 1:2000. IF 1:200 - 1:1000. ELISA: 1:5000. Not yet tested in other applications.

Molecular Weight 15kD

Web: https://www.enkilife.com E-mail: order@enkilife.com techsupport@enkilife.com Tel: 0086-27-87002838

Product Name: Cytochrome b5 Rabbit Polyclonal

Antibody

Catalog #: APRab09706

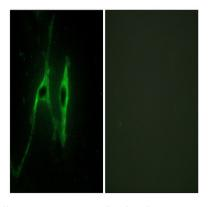


Background


The protein encoded by this gene is a membrane-bound cytochrome that reduces ferric hemoglobin (methemoglobin) to ferrous hemoglobin, which is required for stearyl-CoA-desaturase activity. Defects in this gene are a cause of type IV hereditary methemoglobinemia. Three transcript variants encoding different isoforms have been found for this gene. [provided by RefSeq, Jun 2010], disease: Defects in CYB5A are the cause of type IV hereditary methemoglobinemia [MIM:250790]., function: Cytochrome b5 is a membrane bound hemoprotein which function as an electron carrier for several membrane bound oxygenases., similarity: Belongs to the cytochrome b5 family., similarity: Contains 1 cytochrome b5 hemebinding domain.,

Research Area

Image Data



Immunofluorescence analysis of NIH/3T3 cells, using CYB5 Antibody. The picture on the right is blocked with the synthesized



Western blot analysis of lysates from A549 cells, using CYB5 Antibody. The lane on the right is blocked with the synthesized peptide.


Web: https://www.enkilife.com E-mail: order@enkilife.com techsupport@enkilife.com Tel: 0086-27-87002838

Product Name: Cytochrome b5 Rabbit Polyclonal

Antibody

Catalog #: APRab09706





Western Blot analysis of various cells using Cytochrome b5 Polyclonal Antibody

Note

For research use only.