Product Name: AQP12 Rabbit Polyclonal Antibody

Catalog #: APRab07069



Summary

Production Name AQP12 Rabbit Polyclonal Antibody

Description Rabbit Polyclonal Antibody

Host Rabbit
Application WB,ELISA

Reactivity Human, Rat, Mouse

Performance

ConjugationUnconjugatedModificationUnmodified

Isotype IgG

ClonalityPolyclonalFormLiquid

Store at 4°C short term. Aliquot and store at -20°C long term. Avoid freeze/thaw

cycles.

Buffer Liquid in PBS containing 50% glycerol, 0.5% BSA and 0.02% New type preservative N.

Purification Affinity purification

Immunogen

Storage

Gene Name AQP12A/AQP12B

Alternative Names AQP12A; AQP12; AQPX2; Aquaporin-12A; AQP-12; AQP12B; Aquaporin-12B; AQP-12B

Gene ID 375318/653437

Q8IXF9/A6NM10.The antiserum was produced against synthesized peptide derived SwissProt ID

from human AQP12. AA range:231-280

Application

Dilution Ratio WB 1:500 - 1:2000. ELISA: 1:40000. Not yet tested in other applications.

Molecular Weight 34kD

Background

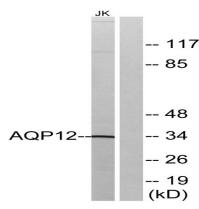
Product Name: AQP12 Rabbit Polyclonal Antibody Catalog #: APRab07069



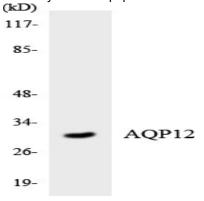
domain:Aquaporins contain two tandem repeats each containing three membrane-spanning domains and a pore-forming loop with the signature motif Asn-Pro-Ala (NPA).,function:Aquaporins facilitate the transport of water and small neutral solutes across cell membranes.,similarity:Belongs to the MIP/aquaporin (TC 1.A.8) family. AQP11/AQP12 subfamily.,tissue specificity:Restricted to the pancreas.,domain:Aquaporins contain two tandem repeats each containing three membrane-spanning domains and a pore-forming loop with the signature motif Asn-Pro-Ala (NPA).,function:Aquaporins facilitate the transport of water and small neutral solutes across cell membranes.,similarity:Belongs to the MIP/aquaporin (TC 1.A.8) family. AQP11/AQP12 subfamily.,tissue specificity:Restricted to the pancreas.,

Research Area

Image Data




Western blot analysis of lysates from Jurkat cells, using AQP12 Antibody. The lane on the right is blocked with the synthesized peptide.



Western blot analysis of the lysates from HUVECcells using AQP12 antibody.

Product Name: AQP12 Rabbit Polyclonal Antibody Catalog #: APRab07069

C EnkiLife



Western Blot analysis of various cells using AQP12 Polyclonal Antibody diluted at 1: 1000

Note

For research use only.