Product Name: Pragmin (phospho Tyr413) Rabbit

Polyclonal Antibody Catalog #: APRab05301



Summary

Production Name Pragmin (phospho Tyr413) Rabbit Polyclonal Antibody

Description Rabbit Polyclonal Antibody

Host Rabbit
Application ELISA,WB,

Reactivity Human, Mouse, Rat

Performance

Conjugation Unconjugated

Modification Phospho Antibody

Isotype IgG

Clonality Polyclonal Form Liquid

Store at 4°C short term. Aliquot and store at -20°C long term. Avoid freeze/thaw $\bf Storage$

cycles.

Buffer Liquid in PBS containing 50% glycerol, 0.5% BSA and 0.02% New type preservative N.

Purification Affinity purification

Immunogen

Gene Name SGK223

Alternative Names SGK223; Tyrosine-protein kinase SgK223; Sugen kinase 223

Gene ID 157285.0

Q86YV5.Synthesized phospho-peptide around the phosphorylation site of human SwissProt ID

Pragmin (phospho Tyr413)

Application

Dilution Ratio WB 1:500 - 1:2000. ELISA: 1:10000...

Molecular Weight 175kD

Web: https://www.enkilife.com E-mail: order@enkilife.com techsupport@enkilife.com Tel: 0086-27-87002838

Product Name: Pragmin (phospho Tyr413) Rabbit

Polyclonal Antibody Catalog #: APRab05301

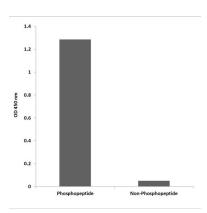


Background


This gene encodes an enzyme that belongs to the tyrosine protein kinase family. A similar protein in rat binds to Rho family GTPase 2 (Rnd2) and regulates neurite outgrowth via activation of Ras homolog gene family, member A (RhoA). [provided by RefSeq, Mar 2014],catalytic activity:ATP + a [protein]-L-tyrosine = ADP + a [protein]-L-tyrosine phosphate.,similarity:Belongs to the protein kinase superfamily.,similarity:Contains 1 protein kinase domain.,

Research Area

Image Data



Enzyme-Linked Immunosorbent Assay (Phospho-ELISA) for Immunogen Phosphopeptide (Phospho-left) and Non-Phosphopeptide (Phospho-right), using Pragmin (Phospho-Tyr413) Antibody




Western blot analysis of lysate from A549 cells, using phospho-Pragmin (Phospho-Tyr413) antibody.

Product Name: Pragmin (phospho Tyr413) Rabbit

Polyclonal Antibody Catalog #: APRab05301





Western Blot analysis of A549 cells using Phospho-Pragmin (Y413) Polyclonal Antibody

Note

For research use only.

Web: https://www.enkilife.com E-mail: order@enkilife.com techsupport@enkilife.com Tel: 0086-27-87002838